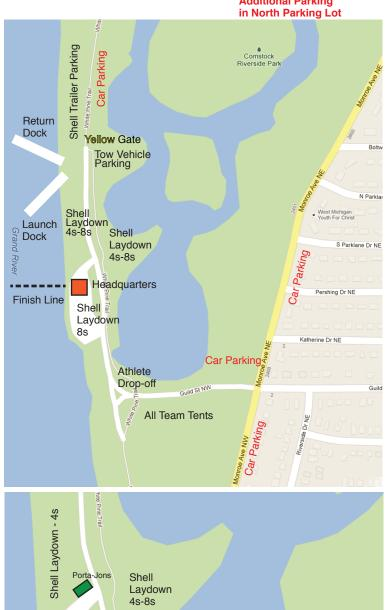
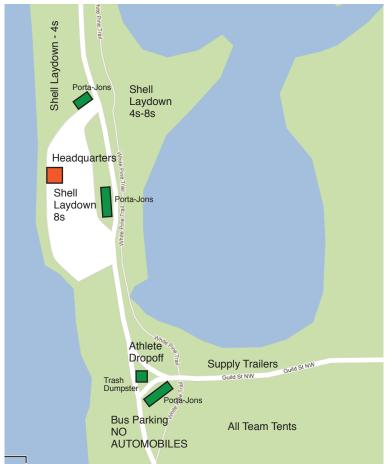
Riverside Park Regatta Site Plan

Additional Parking

North



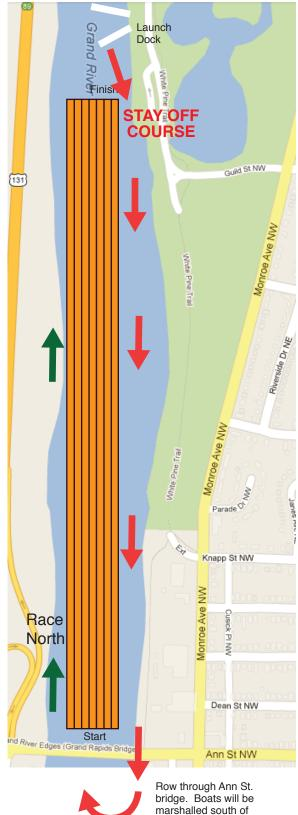


Race Course

1500 Meter Course

Instruct your boats to row past the Return dock and then make their way back to the Return Dock. DO NOT STOP AND WAIT AT THE FINISH LINE!

Return Dock



Notes:

All team tents must be placed in the tent area south of the access road off Monroe at Boat Launch 2 (Guild St.) PARKING ALONG GUILD ST. IS RESERVED FOR TEAM SUPPLY TRAILERS AND BUSSES.

Parking is very tight. NOTE Parking areas.

ALL ATHLETES MUST PARK IN THE NORTH PARKING LOT ACCESSED OFF NORTH MONORE